

IFA - CEA Program

Electrochemical study of iron monosulfide dissolution

Studiul electrochimic al dizolvarii monosulfurilor de fier

Commissariat à l'Énergie Atomique Michel L SCHLEGEL

University of Craiova Paul CHIRITA





General objectives

 Study of the reaction kinetics and mechanisms of iron monosulfide (IMS) dissolution

Analysis of the impact of redox active species transport in media around radionuclide repositories

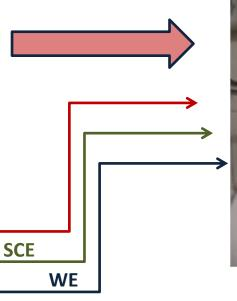
Activities

- Electrochemical investigation of IMS dissolution reactions
- Characterization of solid reaction products formed on surface of IMS electrodes using specific surface science techniques
- Identification of the main factors controlling IMS dissolution
- Development of theoretical models to estimate the redox buffer potential of IMS

Experiments

Three-electrodes electrochemical cell with a Pt counter electrode and SCE. Working electrode was troilite with 1 cm² exposed area







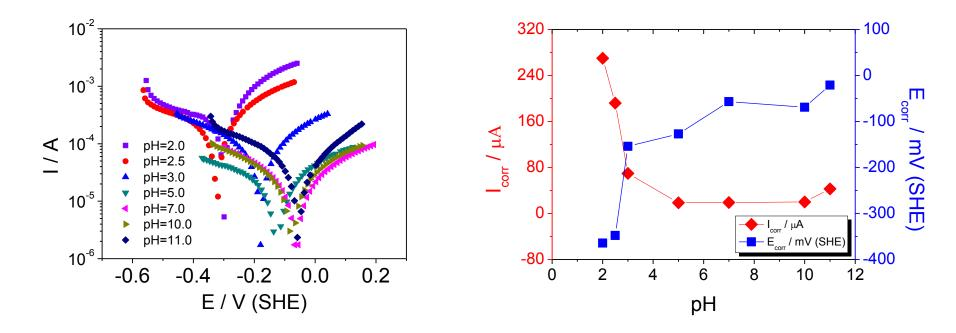
Electrochemical Workstation ZAHNER IM6ex controlled by Thales 3.16 Software

→ The characterization of IMS samples was preformed by thermal analysis (TG and DSC), XRD, BET method and Raman spectroscopy in CEA laboratories (French team) (Project C1-04 (2012) Technical Report II. IFA-CEA Program.)

Electrochemical study of iron monosulfide dissolution

Electrochemical study of IMS dissolution in presence of H₂O₂: pH effect

→ [H₂O₂]=0.005 M and 30°C

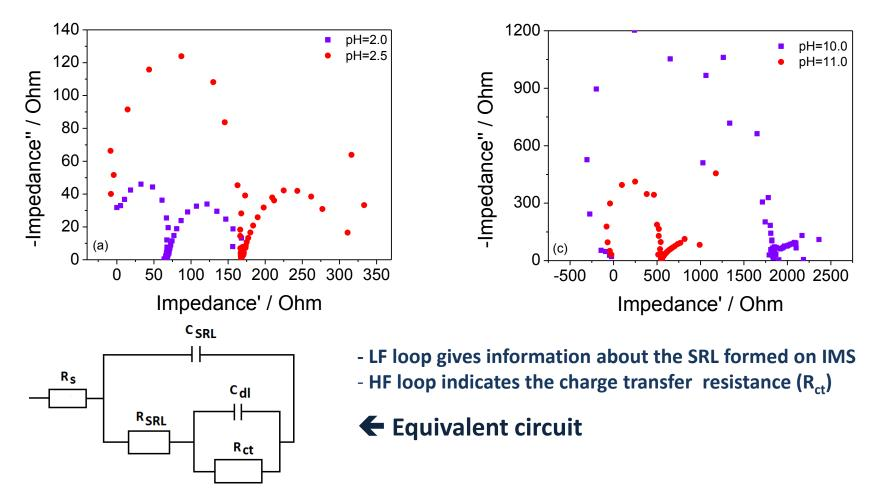


- I_{corr} decreases, and E_{corr} increases when pH increases up to pH 5 - Thereafter, I_{corr} and E_{corr} remain roughly constant up to pH 10

Electrochemical study of iron monosulfide dissolution

IMS dissolution in presence of H₂O_{2(aq)}: Electrochemical Impedance Spectroscopy (EIS)

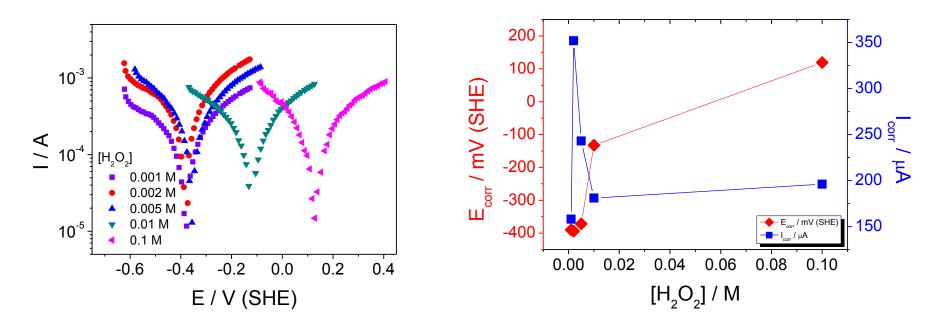




Electrochemical study of iron monosulfide dissolution

IMS dissolution in presence of $H_2O_{2(aq)}$: [H_2O_2] effect

→ pH=2.5 and 45°C

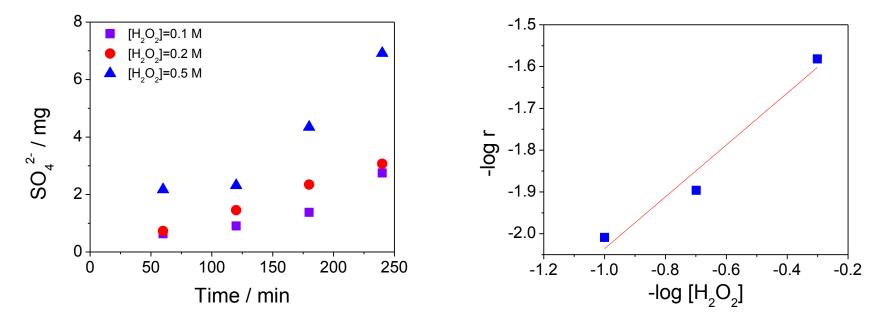


- E_{corr} increases when $[H_2O_2]$ increases - I_{corr} increases up to $[H_2O_2]=0.002$ M, then decreases down to $[H_2O_2]=0.01$ M and remains roughly constant up to $[H_2O_2]=0.1$ M

Electrochemical study of iron monosulfide dissolution

Effect of [H₂O₂] on IMS dissolution: Batch dissolution experiments



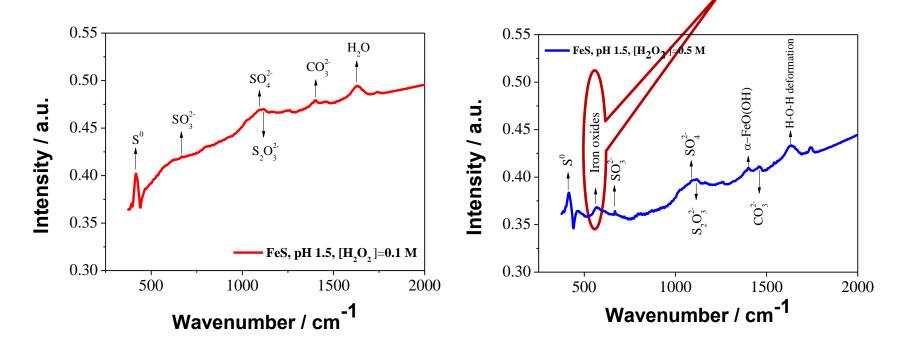


- The dissolution extent of troilite increases with time
- The rate of troilite oxidative dissolution increase when $[H_2O_2]$ increases \rightarrow the reaction order with respect to $[H_2O_2]$ is 0.62

Electrochemical study of iron monosulfide dissolution

Effect of [H₂O₂] on IMS dissolution: FTIR spectroscopy

The bands failing in the region 520 to 570 cm⁻¹ can be attributed to amorphous or poorly crystalline Fe-O phases (Mikhlin et al., 2002) from SRL

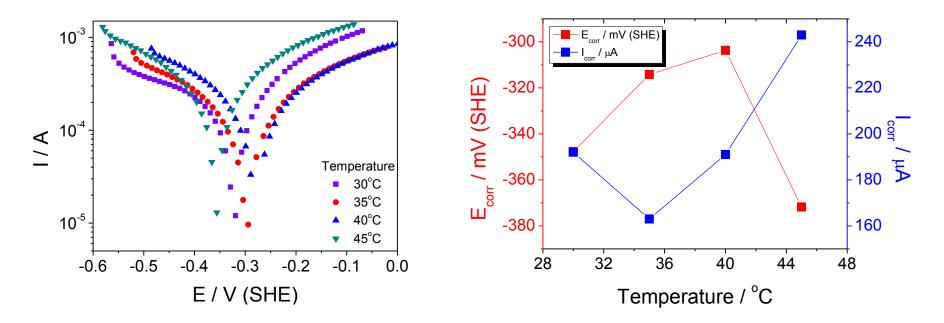


Mikhlin Yu.L, Kuklinskiy A.V, Pavlenko N.I, Varnek V.A, Asanov I.P, Okotrub A.V, Selyutin G.E, Solovyev L.A (2002) Spectroscopic and XRD studies of the air degradation of acid-reacted pyrrhotites. **Geochimica et Cosmochimica Acta**, 66(23) 4057-4067.

Electrochemical study of iron monosulfide dissolution

IMS dissolution in presence of H₂O₂: Temperature effect

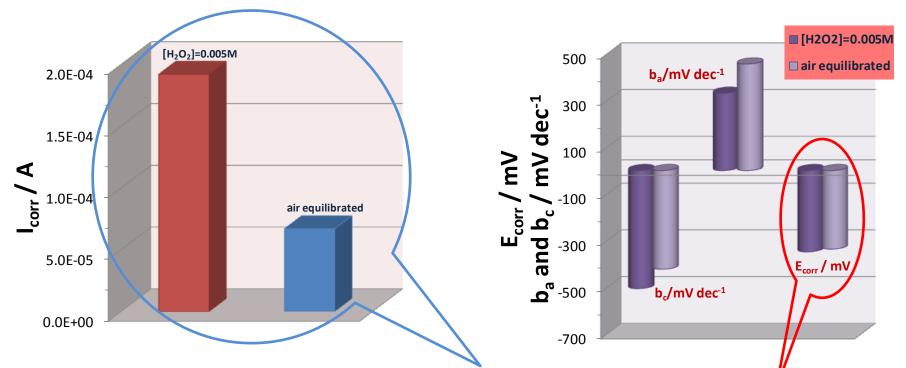
→ pH=2.5 and [H₂O₂]=0.005 M



- E_{corr} and I_{corr} have a complex (nonlinear) variation with temperature
- E_{corr} (I_{corr}) increases up to 40°C (decreases down to 35°C), then decreases (increases)

Electrochemical study of iron monosulfide dissolution

H₂O₂ versus dissolved oxygen



The results indicate that IMS may *react more rapidly* with hydrogen peroxide than with dissolved oxygen (FeS may act as an *effective redox buffer* (Chirita and Schlegel, 2012; Constantin et al., 2012))

Chirita P., Schlegel M.L. (2012) Reaction of FeS with Fe(III)-bearing acidic solutions. Chemical Geology (in press). Constantin C.A., Chirita P., Schlegel M.L. (2012) The electrochemical study of FeS oxidation by dissolved oxygen. Mineralogical Magazine (in press).

Electrochemical study of iron monosulfide dissolution

Summary and conclusions*

> IMS dissolution in presence of H_2O_2 is influenced by pH, $[H_2O_2]$ and temperature

> The variation of I_{corr} , E_{corr} and Tafel slopes follows a complex (nonlinear) variation with respect to pH, $[H_2O_2]$ (0.001-0.1 M) and temperature

 \succ The reaction order with respect to $[H_2O_2]$ is 0.62 ($[H_2O_2]=0.1-0.5$ M)

> In quasi-similar conditions (30°C and pH 2.5) the reactivity of IMS in the presence of hydrogen peroxide ($[H_2O_2]=0.005$ M) is greater than that in the presence of dissolved oxygen

➢ 4 presentations to international conferences and 3 accepted publications in international journals

*The results interpretation was made by the two teams (Romanian and French)

Electrochemical study of iron monosulfide dissolution

Perspectives of cooperation

□ Further of the electrochemical study of IMS dissolution in the presence of H_2O_2

Investigation of the IMS oxidative dissolution kinetics and mechanisms in the presence of Fe³⁺_(aq)

Development of common research topics, with elaboration of joint proposals under international and European Programs and Initiatives

Exchange of scientists and specialists between CEA and UCV

Support from IFA-CEA Program (Project C1-04)

Electrochemical study of iron monosulfide dissolution

Thank you